NOTES:

- 1. INTERPRET DIMENSIONS AND TOLERANCES PER ASME Y14.100-2013. INTERPRET DRAWING FORMAT PER CF STD D-01-400-001/SG-000.
- 2 MATERIAL: ASTM A-240 ASME SA-240, 304 STAINLESS STEEL
- 3. REMOVE ALL BURRS AND SHARP EDGES.
- 4. FINISH: FINISH TO BE APPLIED PER MIL-DTL-53072E: A) STAINLESS STEEL SHALL BE CLEANED IN ACCORDANCE WITH ASTM A380-06. B) PRE-TREATMENT FOR STAINLESS STEEL SHALL BE PASSIVATION IN ACCORDANCE WITH ASTM A967-05, OR APPROVED EQUIVALENT.

5.\MARK PART NUMBER "35907-1277703-1"

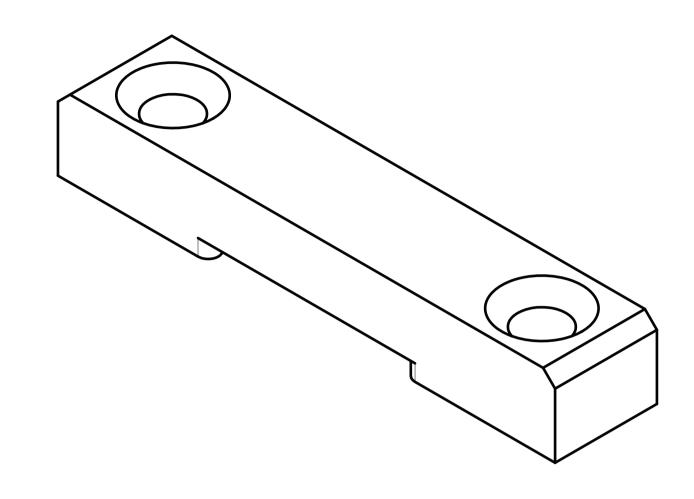
"MFR-XXXXX" PER MIL-STD-130N, WHERE XXXXX IS NSCM (CAGE) CODE OF APPROPRIATE MANUFACTURER AS DIRECTED BY THE PURCHASING AUTHORITY. MARK IN APPROXIMATE LOCATION SHOWN USING EPOXY BASED MARKING INK PER A-A-56032D TYPE III, CHARACTERS TO BE 2.5 ± 0.8 HIGH.

6. PART GEOMETRY NOT DETAILED ON THE DRAWING TO BE EXTRACTED FROM ELECTRONIC 3D MODEL USING DRAWING NOTES TO INTERPRET.

## **GDMS-C SUGGESTED REDLINES**

## Notes:

- ECR TO BE INITIATED & IMPLEMENTED BY DSCO TO ACCOMMODATE IMMINENT DLCSPM PROCUREMENT EFFORTS - REVISION 'A' IS ASSUMED, DWG UPDATES TO BE IMPLEMENTED ON LATEST VERSION AVAILABLE
- DWG UPDATES TO BE IMPLEMENTED ON TDAN VERSION (IF IT EXISTS)



NOMENCLATURE/DESCRIPTION

SEE NOTE 2

CODE IDENT

CODE D'IDENT

SPECIFICATION

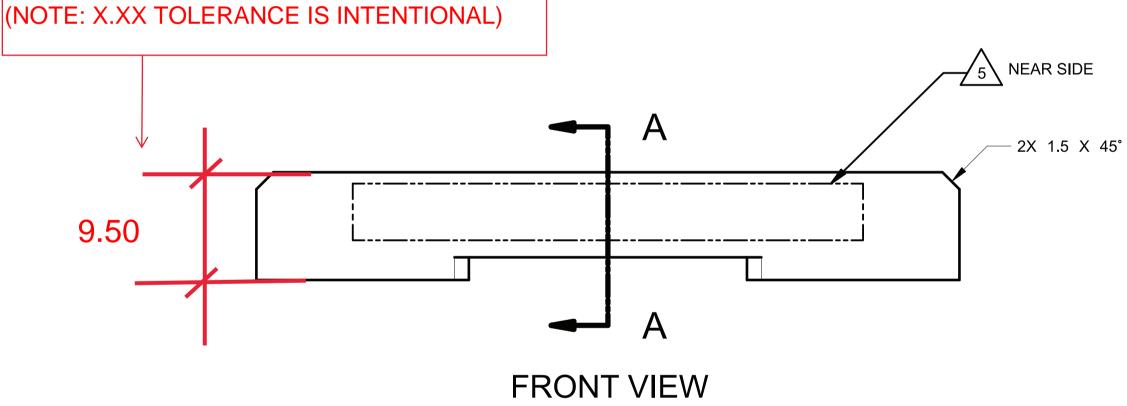
**SEE NOTE 2** 

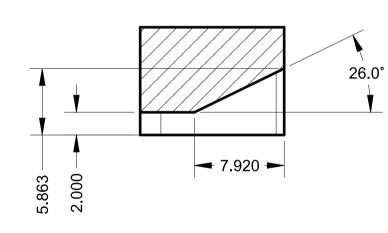
ISOMETRIC VIEW

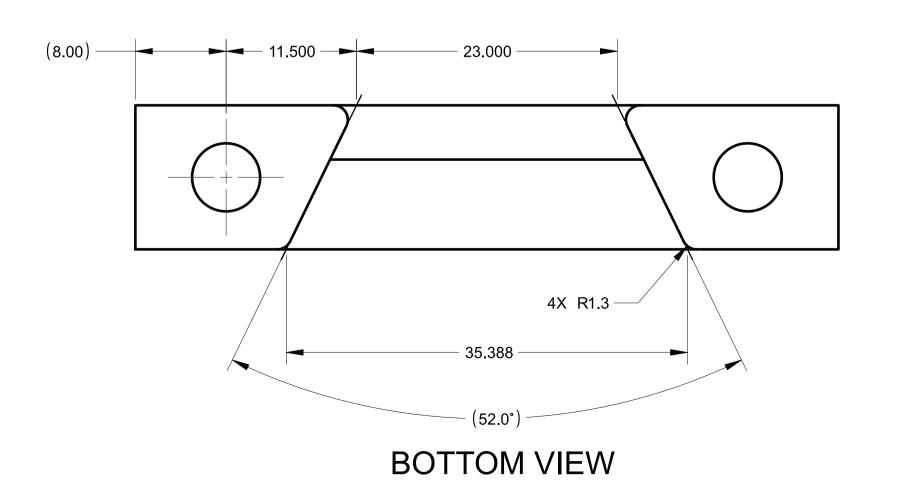
2X Ø6.00 THRU ï10.00 X 90° 8.00 46.000 62.0

**TOP VIEW** 

ADD MISSING HEIGHT DIMENSION

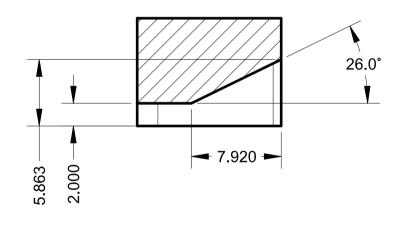






NOTICE

THE DEPARTMENT OF NATIONAL DEFENCE DOES NOT WARRANT OR GUARANTEE THE CORRECTNESS OR ACCURACY OF THE INFORMATION CONTAINED IN THIS DOCUMENT FOR OTHER THAN OFFICIAL DEFENCE PURPOSES. THE DEPARTMENT OF NATIONAL DEFENCE DOES NOT GRANT ANY LICENCE, CONVEY ANY INTELLECTUAL PROPERTY RIGHTS, OR GIVE PERMISSION FOR ANY USE IN WHOLE OR IN PART BY ANY RECIPIENT, HOLDER OR USER OF THIS DOCUMENT, AND ANY SUCH PERSON USING THIS DOCUMENT OR THE INFORMATION THEREIN DOES SO AT THEIR OWN RISK.



SECTION A-A

**UPDATE REV BLOCK:** NEEDS TO INCLUDE STEP FILE REVISION NOTE AS DWG CHANGE IS CLERICAL AND DOES NOT IMPACT STEP FILE REVISION.

## ECR XXXXXX INCORP. (ASSOCIATED STEP FILE REV -)

## SEE SEPARATE ELECTRONIC FILE

APPVL DATE D'APPROB

DRAWING NO DU DESSIN

				-	PRODUCTION	ON REL	EASE DC14554	18-08-15	MS	KH	A.H.	
REW HOOTELD	UNLESS OTHERWISE SPECIFIED/SAUF INDICATION CONTRAIRE:		ZONE	LTR LET	REVISION		DATE	DWN DES	CKD VER	APPVL APP	1	
	1. DIMENSIONS ARE IN/DIMENSIONS SONT EN MM 2. TOLÉRANCES		<b>*</b>	Défense nationale	*							
	FRACTIONS ± -		DWN/DES	SS <b>M.SMO</b> I	CKD/VER	K.HUI   INSPECTÉ   CF APPVL/A			PP FC DLCSPN	Л		

TITLE/TITRE ANGLES ± 1° NONE BRACKET, ALIGNMENT FINIS DE SURFACES

CF STD D-01-400-001/SG-000 LEVEL/NIVEAU 3

SOTM

7530-21-896-0807

DND 1461 (4-84)

DECIMALES XX ± 0.30

X ± 0.8

-NO

QTY/QTÉ

1

IDENTIFYING

D'IDENTIFICATION

DESIGN AGENT/CONCEPTION

1277703 FEUILLE

NSCM/CAOF